

Charting Lifelong Livability: Together, We're Creating a Community for All Ages & Stages

**Report Prepared By:** Innovative Health Solutions


This report is a result of a project funded by a contract with the California Department of Aging. The conclusions and opinions expressed may not be those of the California Department of Aging and may not be based upon or inclusive of all raw data.




# "The way we build the world tells the story about who we believe belongs here."

- Anonymous

### Land Acknowledgement



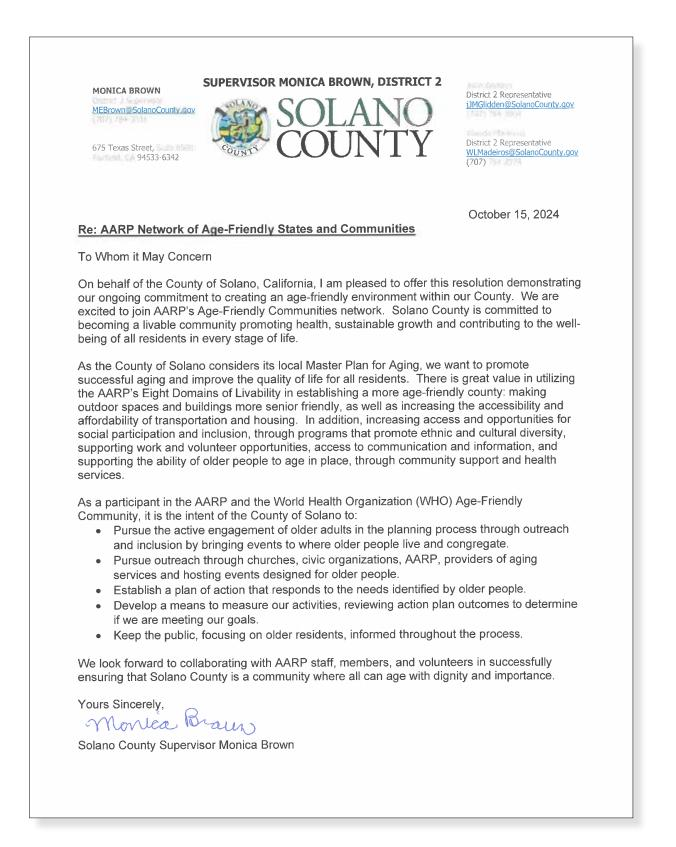
We take a moment to acknowledge the land on which we are gathered. For thousands of years, this land has been the home of the Native American tribes of the Suisune, the Patwin of the Wintun tribes, Miwuk, Karkin Ohlone, Yoche Dehe Wintun, and the countless other California tribes that are the original stewards of this land. We honor Solano County's ancestral grounds. We recognize the history of genocide and continued inequities experienced by the Native American People in Solano County. The forced cessation of Native Americans on this land is an open wound. We would like to acknowledge the displacement and lost lives due to colonization and ongoing disparities. We honor those who have passed and those who continue to maintain the traditions of this vibrant culture that benefit us today.



### **Table of Contents**

Solano County Board of Supervisors' Age-Friendly Community Resolution
<b>A Letter to Our Community</b> 6
Acknowledgements 7
Solano Master Plan for Aging and Disability (MPAD) Development Team
Executive Summary
Diversity, Equity, Inclusion and Belonging
Closing the Gap: Creating the Solano MPAD
Solano MPAD Focus Areas and Local Action Plans 23
Resource Maps 36
Listening Sessions 48
<b>References</b>

### Solano County Board of Supervisors' Age-Friendly Community Resolution



### **A Letter to Our Community**

#### Dear Solano County Resident,

We are excited to present to you Solano County's inaugural Master Plan for Aging and Disability (Solano MPAD). This report is a comprehensive initiative aimed at examining our community diversity, the wealth of community resources, and opportunities associated with aging and living with a disability in Solano County. Through a comprehensive analysis of current data and information obtained from community engagement listening sessions, we have identified significant trends, highlighted existing resources, and uncovered potential opportunities to enhance support and current resources for older adults and adults with disabilities.

We request your support as we come together with confidence to uphold these significant commitments:

- Solano County is *dedicated* to becoming a livable community that promotes health, sustainable growth, and the well-being of residents at all stages of life.
- We are *committed* to ensuring that outdoor spaces and buildings are friendly to older adults and adults with disabilities. This includes increasing the accessibility and affordability of transportation and housing and enhancing access to social participation and inclusion through programs that celebrate ethnic and cultural diversity.
- We *support* work and volunteer opportunities that improve access to communication and information, and facilitate the ability of older adults and adults with disabilities to age in place through community support and health services.
- Solano County *intends* to actively engage older adults and adults with disabilities in the planning process by prioritizing outreach and inclusion and bringing events to the locations where people live and socialize.

The MPAD goal is to support the needs of our grandparents, parents, neighbors, friends, and community members, deserving of a respected position within our society. The health of our community improves when we consciously embrace and promote the well-being of everyone.

Your support is not just vital; it's indispensable in prioritizing the needs of older adults and adults with disabilities as we build a village that fosters diversity, equity, inclusion, belonging, and collaboration. Together, we have the power to shape stronger, more compassionate communities.

Our commitment is to leverage this report as a foundational framework to guide our efforts in establishing strategic objectives that empower older adults and adults with disabilities in our communities.

We greatly appreciate your potential support on this inspiring journey and encourage you to join us in this important effort.

In Partnership,

#### The Solano MPAD Development Team

### Acknowledgments

The Solano County Older & Disabled Adult Services (ODAS) and the Napa/Solano Area Agency on Aging (Napa/Solano AAA) were awarded the Local Aging and Disability Action Planning Grant by the California Department of Aging to support the development of the Solano Master Plan for Aging and Disability (Solano MPAD).

We thank the following Solano MPAD Advisory Committee members, who provided invaluable insight and support in developing this report.

Jennifer Aguilar Health Worker CommuniCare+OLE

#### **Robert Basa**

*Caregiver/President* Filipino American Community of Fairfield, Suisun, Vacaville, Inc.

Monica Brown County Supervisor, District 2 Solano County

**Alisa Cromer** 

Program Manager/Social Worker Care Manager Multipurpose Senior Services Program/Choice in Aging

**Ashley Cruz** *Licensed Clinician* Solano County Behavioral Health

**Olga Curtright** 

*Council Member* Advisory Council on Aging to the Napa/Solano Area Agency on Aging Jenalee Dawson Elected Councilmember City of Suisun

Wendy Fabian

Field Representative Assembly Member Lori Wilson

Angelica Gemo Director United Cerebral Palsy of the North Bay

Jennifer Hanley Executive Director Carquinez Village

**Linda Jensen** *Board Member* Rio Vista Citizens for Seniors, Inc.

Sheralyn Lime Coordinator Aging and Disability Resource Connection of Solano County (ADRC) Will McGarvey Executive Director Solano Pride Center

**Deborah McQuilkin** *Transit Mobility Coordinator* Solano Transportation Authority

Susannah Meyer Executive Director Empowered Aging

**Kim DeOcampo** *Retired Case Worker* California Tribal TANF Partnership

Ana Petero School Board Member/ Communication Studies Teacher Solano Community College

Misael Rivera Case Manager CommuniCare+OLE Teri Ruggiero Retired Executive Director IHSS Public Authority Solano County Older and Disabled Adults

**Terry Scott** *Vice Mayor* City of Benicia

Tracee Stacy Education and Outreach Specialist Choice in Aging

**Jillian Stevens** 

Programs Manager Meals on Wheels of Solano County

**Cathy Von Der Porten** 

*Retired* Trilogy Resident Rio Vista

**Meredith Wylie** 

Regional Community Relations Director Welcome Home Care

### **Solano MPAD Development Team**

Solano County Health and Social Services, together with the Older and Disabled Adults Services (ODAS) and Napa/ Solano Area Agency on Aging (Napa/Solano AAA) applied for and received a grant to develop a framework for addressing the needs of the growing number of older adults, as well as adults with disabilities and their caregivers, living and working in Solano County. With the support of County Supervisor Monica Brown, work began on creating the Solano Master Plan for Aging and Disability, with the goal for the County to become an Age-Friendly Community. Special thanks to Supervisor Monica Brown, Gwendolyn Gill, Health Services Administrator; and Elaine Clark, Executive Director Napa/Solano Area Agency on Aging; and Jaquetta Jefferson, Administrative Assistant, for their invaluable guidance, administrative support, and assistance in developing the Solano Master Plan for Aging and Disability.

**Innovative Health Solutions (IHS)**, a Solano-based nonprofit organization, is dedicated to leading the way in connecting public and private organizations to create collective policy, systems, and environmental community changes. IHS diligently collected and synthesized data, analyzed local trends, facilitated listening sessions and Committee discussions, drafted documents, and incorporated feedback from multiple stakeholders throughout the process to formulate the final Solano Master Plan for Aging and Disability report.

California Department of Aging. This report is a result of a project funded by a contract with the California Department of Aging. The conclusions and opinions expressed may not be those of the California Department of Aging and the publication may not be based upon or inclusive of all raw data.

### **Executive Summary**

### Aging is transforming California in ways that affect everyone.

In a call to action in 2021, the California Governor's Administration revealed its first-ever Master Plan for Aging (MPA), a comprehensive framework designed to prepare for significant demographic changes. The plan anticipates the growth of the 60-and-over population to 10.8 million people by 2030, fundamentally reshaping the state.

## The framework for the California MPA revealed Five Bold Goals for 2030:

- Housing for All Ages and Stages Target: Millions of New Housing Options to Age Well.
- 2. **Health Reimagined** *Target:* Close the Equity Gap and Increase Life Expectancy.
- Inclusion and Equity, Not Isolation Target: Keep Increasing Life Satisfaction as We Age.
- 4. **Caregiving That Works** *Target:* One Million High-Quality Caregiving Jobs.
- 5. **Affording Aging –** *Target:* Close the Equity Gap and Increase Elder Economic Sufficiency.

The State of California's call to action prompted Solano County to develop a Master Plan for Aging and Disability, driven by the following trends:

#### Solano County's aging community is growing.

In 2025, there are an estimated 115,287 adults aged 60 years and over in Solano County.<sup>2</sup> By 2040, we expect this number to increase by 15%, and by 2060, we expect it to increase by nearly 30%. In Solano County, older adults ages 60 and older represent 26% of the population, and by 2044, they are estimated to represent 28% of the population. Older adults already outnumber children in Solano. This gap will continue to widen in the coming decades.

### "How do we plan as a society financially as the workforce shrinks and the retirement group grows?"

- Listening Session Participant

Solano's 60+ population is becoming more racially and ethnically diverse. Between 2020 and 2060, white, non-Hispanic older adults will transition from representing almost half of the population 60 and over to a bit over one-third, with the remaining majority being persons of color.<sup>3</sup>

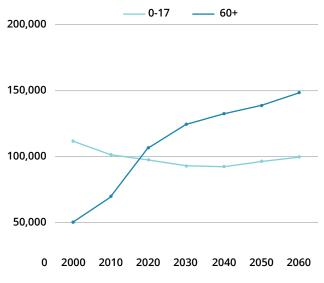
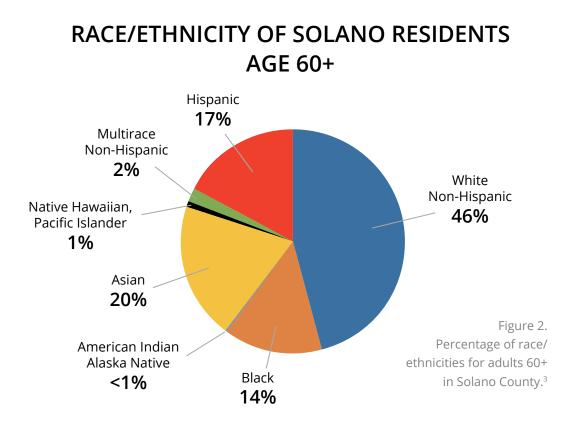


Figure 1. Trends in Age in Solano County residents from 2000 to 2060, with two groups 0-17 years and 60+ years old.<sup>3</sup>

### The racial demographic of the aging community in Solano County is becoming increasingly diverse.

Solano County is renowned for its rich diversity. The micro-cultural differences in some of our cities are complex and must be recognized to foster inclusivity and effective communication among diverse groups. Figure 2 shows the percentage of race and ethnicity for adults 60+ in Solano County.<sup>3</sup>



A recent report ranked Vallejo and Fairfield among the top six most diverse cities in America.<sup>5</sup> In 2022, the California Department of Finance declared that Solano County is one of the most diverse counties in the nation and projected that it will continue to grow in diversity over the next ten years.<sup>6</sup> Figure 3 shows the estimated growth percentage by ethnicity for adults aged 60+ in Solano County in the years 2020, 2040, and 2060.<sup>3</sup>

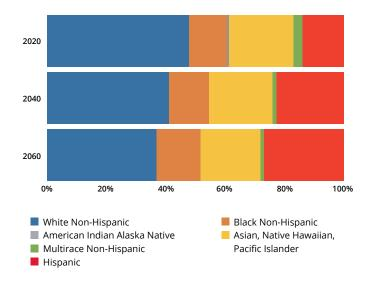


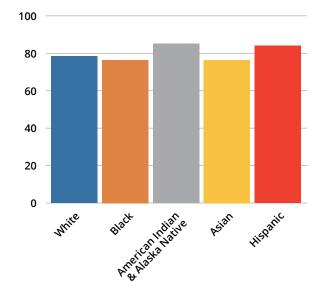
Figure 3. The estimated proportion of individuals 60+ in Solano County who self-identified as various Racial/Ethnic groups in the years 2020, 2040, and 2060.<sup>3</sup>

"Interpreters often do not give correct information when translating at medical appointments. This is dangerous. [There are] different dialects in every language."

*— Listening Session Participant* 

### Solano residents live longer than ever, with an average life expectancy of 80 years.

Solano residents live longer lives than ever before and wish to remain in their homes and connected to their communities. However, life expectancy in Solano County is not the same across racial and ethnic groups. Besides the Asian population, Hispanics have the highest life expectancy, and the Hispanic population is expected to grow substantially over the next several decades.<sup>3</sup> Figure 4 shows the life expectancy in years by self identified Racial/Ethnic Groups.<sup>7</sup>



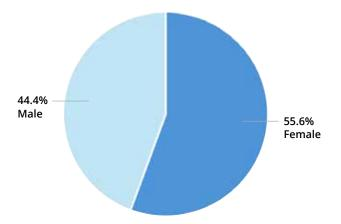


Figure 5. Population of individuals aged 65 years and older, Solano County, 2022<sup>3</sup>

Figure 4. Solano County Life Expectancy in Years by Self-identified Racial/Ethnic Group.<sup>7</sup>

Life expectancy is also different by gender. Females live longer compared to males; this impacts the socioeconomic status of older adults, as females are more likely to experience poverty.<sup>3</sup> Figure 5 displays the percentage of individuals aged 65+ by gender in Solano County for the year 2022.<sup>3</sup>

"I am retired, but I had to go back to work to pay rent. Since I work, I don't qualify for low-income housing; I make just over the amount. It is hard because I must always make tough decisions about how to survive. I will need to live with my son soon, and I don't want to. I want my own house."

- Listening Session Participant

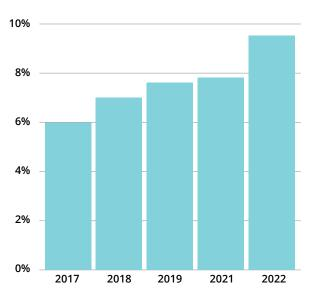
#### Aging is becoming harder to afford in Solano.

As the proportion of older adults living in poverty has steadily increased, dramatic economic disparities exist. According to the 2015 Income Inequality in the San Francisco Bay Area Research Brief, Solano County has historically been among the counties with the least income inequality in the Bay Area. However, it is among the counties with the most poverty overall. This means that more of our older adults struggle to make ends meet, and the County has fewer resources available to us than in higher-income counties.

Solano County outperforms the state in median household income for adults aged 65 and over (\$69,000 compared to \$65,000 for the state)<sup>8</sup> and the percentage of persons living in poverty (10% compared to 12% for the state)<sup>9</sup>. However, the higher household incomes do not account for the cost of living in the expensive Bay Area, and many Solano residents, especially older adults and individuals in certain areas are housing cost-burdened (60% for age 65+) or severely housing-burdened (33% for age 65+).<sup>10</sup> More than one-third of older adults in Solano are either in objective poverty or part of a group called the "hidden poor," meaning they are unable to afford the basic necessities of life.<sup>11,12</sup>

The 2024 Elder Economic Security Standard Index reports that a single renter in poor health in Solano County requires at least \$3,174 for the basic cost of living expenses. "I could not get food stamps because I was \$1.49 over the income. I then became disabled and got \$24 per month in food stamps. What can you do with \$24 for food?"

- Listening Session Participant



% of Population 60+ in Poverty in the Past 12 Months

Figure 6. Solano County Proportion of Adults Age 60+ Living in Poverty in the Past 12 months during Years 2017-2022<sup>13</sup> Aging populations often have an increased need for healthcare, which comes at a cost, and those unable to afford that increased cost may suffer poor health outcomes. Health outcomes vary within Solano County based on demographics. In Solano County, 5% of the population does not have health insurance.<sup>1</sup> Solano County residents are enrolled in reduced-cost health plans such as Medi-Cal at a lower rate than the state average.<sup>15</sup> Only 80% of Latino residents have access to routine healthcare, compared to 88% of Non-Hispanic White residents.<sup>15</sup> In rural towns in Solano County, such as Rio Vista and Dixon, residents have transportation barriers and limited resource access.<sup>16</sup>

### The older adult population is experiencing the highest growth among the newly unhoused.

The 2024 Point-in-Time (PIT) Count revealed that there are a total of 1,725 unhoused individuals in Solano County, which is a 46% jump from the 2022 PIT.<sup>19</sup> The number of homeless individuals in Solano County has increased by 46% over the span of two years.<sup>19</sup> Of the unhoused individuals 65 years and older within Solano County, 12.1% and 4.0% comprised sheltered and unsheltered populations, respectively. Within the overall homeless population, individuals over 55 accounted for 21.2% (368) of those recorded as experiencing homelessness.<sup>19</sup>



Figure 7 shows the age comparison between PIT and County Data according to the PIT Community Report 2024.<sup>19</sup>

"Once our rent keeps increasing, and we don't have children who will take us in, we become homeless."

- Listening Session Participant

Figure 8 shows the number of adults aged 55+ experiencing homelessness and accessing California's Homeless Response System, Solano County.

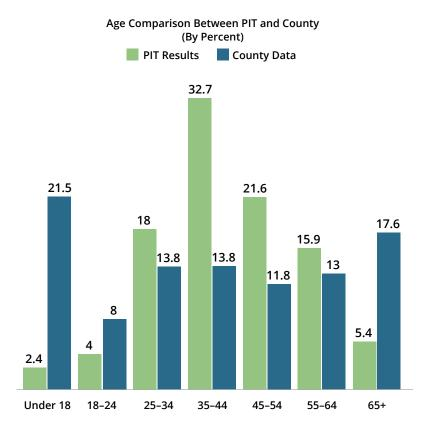


Figure 7. Age comparison between PIT and County experiencing homelessness.<sup>19</sup>

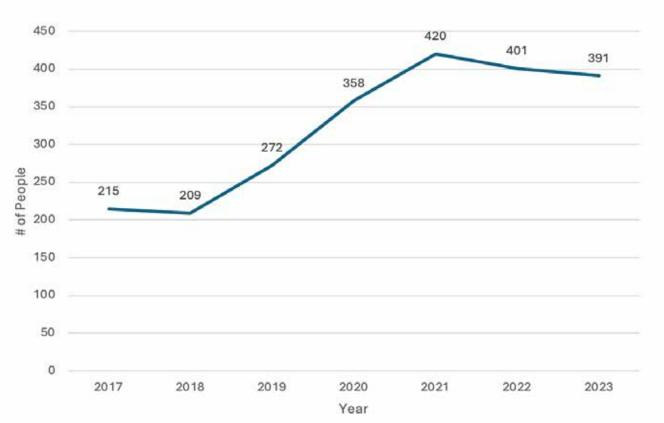


Figure 8. Adults aged 55+ experiencing homelessness and accessing California's Homeless Response System, Solano County.<sup>21</sup>

### **Diversity, Equity, Inclusion and Belonging**

### Diversity, equity, inclusion, and belonging strategies must address ageism, ableism, and genderism.

The Solano County community is committed to advancing diversity, equity, inclusion, and belonging (DEIB). However, significant inequalities continue to affect the Black, Indigenous, and People of Color (BIPOC) communities, along with the Lesbian, Gay, Bisexual, Transgender, Queer, Questioning, Intersex, Asexual, or Agender, and Two-Spirit+ (LGBTQIA2S+) individuals. This also includes those who are aging or have disabilities, as well as the rural communities we serve.

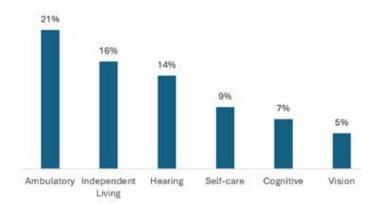
Many LGBTQIA2S+ older adults are still heavily impacted by having to "go back into the closet" when they move into retirement centers. They do this out of fear of discrimination and mistreatment from staff or other residents. Often, they feel compelled to hide their sexual orientation or gender identity to access necessary care in a less accepting environment.

"Many seniors are forced back into the closet once in assisted living/nursing homes, sometimes ostracized by other residents and/ or workers. Many of these seniors fought to be able to come out."

- Listening Session Participant

As older adults and adults with disabilities live longer lives, more of them will require long-term health care and services.

Figure 9 shows the percent of older adults living with a disability in Solano County. Living with a disability is associated with higher rates of poverty. More than one quarter (26%) of adults aged 65 to 74 and nearly half (46%) of adults 75 and over in Solano County are living with a disability.<sup>17</sup> Older adults with disabilities constitute a segment of the Solano population that requires our support and proactive assistance.



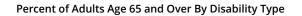


Figure 9. Percent of older adults living with a disability in Solano County<sup>18</sup>

"We did not discuss services for disabled people, such as there is not an adult day program in town (Rio Vista). My daughter has to go to one of the PACE programs in Fairfield."

- Listening Session Participant

Solano County has made strides in reducing disparities by intentionally implementing a diversity and inclusion framework in community initiatives and strategies. However, significant racial and ethnic disparities in disability still exist, and more efforts are needed to support older adults and adults with disabilities.

### Racial Disparities in Solano County Residents Living With a Disability

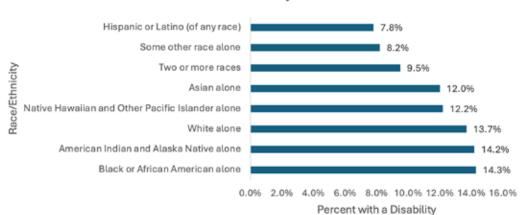


Figure 10 shows the percentage of individuals of all ages in Solano County living with a disability by race and ethnicity.<sup>18</sup>

Figure 11 shows the DEIB framework currently used in Solano County which is based on the Bay Area Regional Health Inequities Initiative (BARHII) Framework. This DEIB framework aims to reduce health inequities in marginalized populations such as BIPOC and LGBTQIA2S+.

### The three consistent themes of health inequities are:

- Racial health inequities Initiatives must prioritize addressing racial health and socioeconomic inequities whenever possible.
- Social belonging Social recognition is essential for maintaining sound mental and physical health, especially important for marginalized communities, youth, and older and disabled adults.

Figure 10: The

percentage of

individuals of all ages in Solano

County living with

a disability by race

and ethnicity<sup>18</sup>

**Trauma over the life course** – It's important to recognize that the enduring effects of Adverse Childhood Experiences (ACEs) are a major source of disparities that persist as we age.

Health Inequities. A PUBLIC HEALTH FRAMEWORK FOR REDUCING HEALTH INEQUITIES BAY AREA REGIONAL HEALTH INEQUITIES INTIATIVE DOWNSTREAM RISK DISEASE & MORTALITY INSTITUTIONAL LIVING CONDITIONS INJURY SOCIAL HAVIORS nt Mortality Life Expectan INEQUITIES INEQUITIES cal Envir serience of Ca re-Ats-Med laridea Er cial Services erging Public Health Practi Current Public Health Po

Figure 11. The Bay Area Regional Health Inequities Initiative (BARHII) Framework for Reducing

### Closing the Gap: Creating the Solano MPAD

The first-ever Solano Master Plan for Aging and Disability (Solano MPAD) is a framework for creating an age- and disabilityfriendly community for all ages and stages—a place where people of diverse backgrounds and cultures can thrive. The framework includes short-, mid-, and and long-term strategies and goals. Small but significant changes can create the framework for building an inclusive community. Many recommendations focus on continuing existing programs by considering the perspectives of older adults and adults with disabilities in Solano County.

The Solano Master Plan for Aging and Disability was developed by reviewing and analyzing community assessment data, engaging with the community, and gathering input from stakeholders. The plan will serve as a blueprint to prepare for the upcoming demographic changes, aiming to create a community where people of all ages and abilities are engaged, valued, and provided with equitable opportunities to thrive as they age, how and where they choose. Moreover, the Solano MPAD aims to introduce innovative partnerships, policies, and programs to empower older adults, adults with disabilities, and caregivers.



Additionally, the Solano MPAD action plan will serve as a guide for creating a collective impact in the community to build an age- and disability-friendly Solano where older adults and adults with disabilities can choose where and how they live their lives.

#### The Solano MPAD Mission and Vision

The Solano MPAD's mission is to establish a framework for creating an all-inclusive Solano County for individuals of all ages and stages of life. The MPAD serves as a backdrop for new, cross-sector collaborations, including policy changes, fostering innovation, enhancing community

resources, developing inclusive services, and building collaborative partnerships across both the public and private sectors.

Our vision is for Solano County to be a community where individuals of all ages and backgrounds are engaged, living and thriving as they age with dignity, resilience, and vitality. Solano County community members are committed to making Solano County a place where older adults and adults with disabilities can live, learn, work, play, and age with dignity.

Our partnerships with local organizations, healthcare providers, and community leaders are crucial in achieving these goals. These partnerships enable us to offer a broader range of services and support systems, ensuring every individual in Solano County can thrive.

By collaborating, resources can be pooled, expertise shared, and comprehensive programs that address the diverse needs of older adults and adults with disabilities will be created.

## The Solano MPAD adheres to the following core values:

- Improve community livability for people of all ages and abilities centered on equity, cultural competency, community engagement, and disability inclusion principles and practices.
- Combat racism, ageism, ableism, heterosexism, and biases in aging and disability systems of care.
- Address physical and mental health and other inequities that can become cumulative with age.
- Elevate the strengths and voices of aging community members and/or people living with a disability.
- Communicate a clear vision and strategic priorities for building and sustaining an age- and disability-friendly community.
- Strengthen the collective capacity of the community to address the current, emerging, and future aging and disability-related needs through cross-sector collaboration, defined as the intentional collaboration between two or more sectors to accomplish community goals and achieve community-level outcomes.
- Transform the infrastructure and coordination of services and supports serving older adults, people with disabilities, and professional and family caregivers across sectors.
- Guide government and non-government programs, services, policies, and funding.
- Build, enhance, and facilitate shared leadership, partnerships, and collaborations with diverse agencies, groups, and stakeholders to identify and act on shared values, mutual goals, and opportunities.

#### The Solano MPAD Selected Focus Areas

The development team carefully analyzed multiple local community assessment reports spanning from 2019 to 2024 to pinpoint the key trends and focus areas for Solano MPAD. Table 1 shows the community reports reviewed.

Napa/Solano AAA Area Needs Assessment & Plan, 2019–2024	California Department of Finance Population Projections
Solano County Regional Housing Element Collaborative Appendix 1, 2022	California Health Interview Survey—Solano County 2019
Solano Mobility for Older Adults Study, 2017–2019	Solano County Community Health Assessment Report (CHA), 2020
American Community Survey/US Census	Community Needs Health Assessment North Bay Health Community Benefit, 2022
Community Assessment for Older Adults (CASOA) 2023	County Health Rankings, Solano County
Solano County Human Services Needs Assessment 2019	Point-in Time Count Solano, 2024

Table 1. Solano County Community Assessment Reports2019-2024

The Community Health Needs Assessment process identified Housing, Health and Behavioral Health, and Access to Care as critical service areas. Similarly, needs assessments specific to older adults in the past five years repeatedly identified the top needs of Housing and Finances, Physical Health, Healthcare Access, Transportation, Safety, Independent Living, and Information Services. Most recently, the Community Assessment Survey for Older Adults (CASOA) identified challenges in the areas of housing, physical health, independent living, and information about older adults services.

#### The Solano MPAD Six Focus Areas



#### A Call to Action

The six selected focus areas were introduced to the community during multiple listening sessions. The aim was to provide older adults, adults with disabilities and caregivers in Solano County with the opportunity to engage in open conversations regarding the most pressing needs and possible solutions to develop a community-driven action plan for each focus area.

The action plans were created to guide planning decisions and to empower all older adults, adults with disabilities and caregivers in the community as they journey toward lifelong wellness. The action plans will also assist in improving access to services and resources for underserved and underrepresented ethnic and minority populations that have been historically marginalized by outdated systems.

We anticipate that leveraging the Solano MPAD to initiate a ripple effect and rally the community in collaborative endeavors to achieve a collective impact will present a multifaceted and sustained challenge. All stakeholders involved are cognizant of the complexities and are firmly dedicated to working in unison to bring this vision to fruition.

#### How was the MPAD developed?

The strategic initiative to create the Solano MPAD to address the evolving needs of the growing population of older adults and adults with disabilities in Solano County included four phases: a review of current data, gathering community input, summarization, and strategizing and finalizing the Solano MPAD. The Solano MPAD development team involved in this process included:

*The Napa/Solano Area Agency on Aging (Napa/Solano AAA)*, a program within the County's *Older and Disabled Adults Bureau* in the Public Health Division, was the lead.

*Innovative Health Solutions (IHS)* was the consultant responsible for conducting the activities and collecting the data to create the Solano MPAD.

**The Solano MPAD Advisory Committee** was tasked with guiding the development of a culturally inclusive Solano Master Plan for Aging and Disability. The Advisory Committee included ethnically and culturally diverse people from all parts of the county.

#### **Assessment of Community Needs**

The development team researched existing data from previous Community Health Needs Assessments.

A sample of Solano County older adults and adults with disabilities, caregivers, and service providers in Solano County were engaged in listening sessions to solicit community input on unmet needs and recommendations for solutions. The Advisory Committee identified seven subpopulations to engage in these sessions, including:

- Filipino Americans
- LGBTQIA2S+
- Spanish-Speaking
- African Americans
- Adults with Disabilities
- Caregivers
- Service Providers

With the identified subpopulations in mind, the Solano MPAD development team and the Advisory Committee established a recruitment plan, identifying partner agencies and community sites serving older adults and adults with disabilities throughout Solano County that could assist with hosting listening sessions, including Community Centers, Faith-Based Centers, Adult and Recreation Centers, Healthcare Providers, Independent Living Resource Groups, and the Solano County libraries.

Eighteen 60-to 90-minute sessions were conducted between March and July 2024. The sessions were held primarily in person, with one session occurring on Zoom. The participants were based on availability sampling, and nearly all participants were aged 60 and over. Those younger than 60 were generally service providers or caregivers for older adults and adults with disabilities. Participants consented to their participation and the detailed notetaking of their session. Participation in the listening sessions was voluntary, and no monetary incentives were provided.

During the listening sessions, 241 individuals provided 1,011 captured comments. The list of listening sessions is provided in Appendix A.

#### **Action Plans**

Findings from each listening session were gathered into detailed notes that were analyzed using qualitative analysis methods, including categorizing comments into themes. Three separate development team staff coded the data into categories and subcategories. Inter-rater reliability was high, and where discrepancies were noted in a comment, a fourth evaluator reviewed the notes to make a final selection on categorization for that comment.

Themes were presented to the Solano MPAD Advisory Committee, which identified multiple recommendations to address unmet needs, incorporating community member input, existing programs and policies from other communities, and their own expertise related to Solano County and its population.

#### Limitations

Listening session participants were not necessarily representative of the entire population of interest and were based on availability sampling. Demographic data such as gender, sexuality, income, and race/ethnicity was not collected. The Solano MPAD development team made every effort to capture a diverse and representative sample of Solano County's older adults and adults with disabilities and service providers; additional stakeholders are expected to be engaged throughout the execution of the Solano MPAD.

#### **Pandemic Considerations**

During the COVID-19 pandemic in 2020-2024, expansions in eligibility for safety net programs (Medi-Cal, CalFresh, and others) were put in place, and these have since been reduced or eliminated.<sup>18</sup> Federally, rent and mortgage moratoriums and payment assistance, including credit card deferments, vehicle payment deferments, and stimulus payments, all impacted the economic situation for Solano's residents, as did the pandemic itself, in unprecedented ways that are hard to measure. The data available for this report may not be recent enough to capture the impact of the pandemic and associated changes to programs and services.

### **Solano MPAD Logic Model**

The Solano MPAD logic model visually and systematically represents the current situation in Solano County, illustrating the connections between local investments, program activities, community participation, and anticipated outcomes, categorized into short-, medium-, and long-term outcomes to achieve the desired collective goal.

Situation	Inputs (Investment)	Outpu (What and		
Older adults and	• Staff time	Activities	Participation	
adults with disabilities struggle to access services due to limited technology skills, language barriers, and high costs, leading to isolation and negative impacts on mental health; they often can't afford suitable housing, hindering aging in place, and face challenges in accessing affordable, gender- affirming healthcare and long-term caregiving support. Transportation options are limited and costly, creating uncertainty about public transit use, and many are at risk of financial and physical abuse and are prone to falls that may cause injuries.	<ul> <li>Stantime</li> <li>Volunteer hours</li> <li>Planning time</li> <li>Funding</li> <li>Funding</li> <li>Knowledge base</li> <li>Expertise</li> <li>Materials</li> <li>Equipment</li> <li>Space</li> <li>Technology</li> <li>In-kind services</li> <li>Technical Assistance</li> <li>Partners</li> </ul>	<ul> <li>Identify key resources and access points, and ensure they are current and accurate.</li> <li>Support and advocate for current technology training.</li> <li>Support and advocate for trauma-informed initiatives.</li> <li>Advocate for a navigation program.</li> <li>Increase engaging educational workshops, presentations and community opportunities.</li> <li>Hold an annual Honor Elder Day event.</li> <li>Develop and implement media campaigns.</li> <li>Meet with city leadership and county officials.</li> </ul>	<ul> <li>Older Adults</li> <li>Adults with Disabilities</li> <li>Caregivers</li> <li>Youth</li> <li>Solano County Departments</li> <li>Healthcare Providers</li> <li>Health Centers</li> <li>Community Centers</li> <li>Service Providers</li> <li>Elected Officials</li> <li>Cities Leadership</li> <li>Government Officials</li> <li>Board of Supervisors</li> </ul>	
<b>Assumption:</b> Older adults and adults with disabilities needs are a priority to decision- makers and service providers.	<i>External Factors:</i> Institutional attitudes and flexibility, policy, economic and time factors, interest rates, government policies, labor market.	<ul> <li>Collaborate with relevant Community-Based Organizations.</li> <li>Partner with relevant service providers.</li> <li>Advocate for volunteerism opportunities.</li> <li>Advocate for intergenerational programs.</li> <li>Conduct evaluation activities.</li> <li>Identify and promote Medi- Cal and Medicare health benefits.</li> </ul>	Community Partners Non-profit Organizations Private Companies and Businesses Housing Coalitions and Foundations Section 8 Housing Authorities Temporary/ Shared Housing Organizations Shared Housing Organizations	

### Envision, Engage, Empower: Shaping Solano for a Livable Tomorrow

	Goal		
Short-Term	Medium-Term	Long-Term	All older adults and
<ul> <li>Knowledge about resources is increased.</li> <li>Resource information is more accurate and available.</li> <li>Awareness of resources is increased.</li> <li>Technology is more accessible to older adults and adults with disabilities.</li> <li>Increase awareness about the needs and challenges faced by LGBTQIA2S+ older adults and adults with disabilities.</li> <li>Community partnerships are strengthened and created.</li> <li>Businesses and private companies are engaged.</li> <li>DEIB strategies are easily incorporated into programmatic implementation.</li> </ul>	Older adults and adults with disabilities know how to and have easy access to resources in the community. Older adults and adults with disabilities use technology to connect to resources and the community.	Older adults and adults with disabilities feel accepted, included and supported. Older adults and adults with disabilities have favorable physical and mental health outcome. A large safety net of resources is available and accessible to older adults and adults with disabilities. Policy, Systems and Environmental Changes supports older adults and adults with disabilities.	adults with disabilities are empowered to engage, live, and thrive while aging with dignity, resilience, and vitality through policy changes, fostering innovation, enhancing community resources, developing inclusive services, and building collaborative partnerships across both the public and private sectors.

Loves About Solano County:



**Concerns About Solano County:** 



### Solano MPAD Focus Areas and Local Action Plans

#### Age- and disability-friendly communities are built with intent.

The Solano MPAD will require a cross-sector approach, bringing together community members, elected officials, and government agencies. For this reason, the Solano MPAD action plans were deliberately created to deliver a collective impact that will require sustained attention and commitment from all stakeholders and community members. We recognize that this is the beginning of a long-lasting effort starting with this report.

We also acknowledge that to achieve progress, we must have a focused intent and take incremental steps toward success. For this reason, the term "disability" within the action plans will concentrate on addressing the needs of older adults with "physical" disabilities, which are defined as "a condition that limits an individual's ability to perform daily living activities, move, or interact with their environment due to a physical impairment." These disabilities may occur at any age due to injury, illness, or aging and may require mobility aids, assistive technology, or adaptive strategies to support independence.

Through the detailed action plans, the Solano MPAD aims to implement systematic improvements in the community for all older adults and older adults with physical disabilities. Each component is designed to work together, ensuring a cohesive approach toward achieving the vision of an inclusive, equitable, and welcoming Solano County.





### FOCUS AREA: Awareness of and Accessing Services and Supports

Many services and supports exist for older adults and adults with disabilities. However, it can be difficult to take advantage of services and supports offered in the community for many different reasons.

The listening sessions yielded 261 comments from participants across 18 distinct sessions regarding awareness of and accessing services and supports. The findings revealed concerns under three subcategories: information and data access, information navigation, and service and resource provisions/allocation. Challenges in these areas cause barriers to access critical resources needed for aging well and living independently.

"Most seniors are not savvy with technology but do watch tv. If there was a station seniors could turn to for information for seniors, provide names/numbers/services, just turn on the tv anytime and see the services listed. Solano does have a station to access Board of Supervisors, but resources for seniors could be included."

- Listening Session Participant



The awareness of and accessing services and supports focus area aims to ensure that all older adults and adults with disabilities and caregivers in Solano County are wellinformed and have access to services and supports to meet their needs.

This focus area aligns with the California Master Plan for Aging's bold goal of Inclusion and Equity, not Isolation.

"Many services have long call wait times. Phone trees can be really confusing." - Listening Session Participant

#### Focus Area: Awareness of and Accessing Services and Supports

**Goal:** All older adults and adults with disabilities and caregivers in Solano County are well-informed and have easy access to services and support to meet their needs.

Priority	Strategy	Timeframe	Outcome	Goal
Equity & Inclusion	1. Develop an ongoing process to disseminate and gather community input on the needs for services and resources with a focus on underrepresented populations and use the results to campaign for funding and resources to address the needs.	Short- term	Increase in awareness of community resources and services in a equitable and inclusive manner.	Increase community engagement and participation among underrepresented populations in utilizing resources and services.
Information	2. Expand efforts of the Solano Aging & Disability Resources Connection (ADRC) to improve collaboration between community organizations and make it easier for older adults and adults with disabilities to access information and resources.	Short- term	Increase use of ADRC services and resources by older and differently able adults and caregivers.	Increase number of people accessing services through the ADRC.
Infrastructure /Systems	<b>3.</b> Integrate and increase the number of reliable, accessible and user-friendly platforms among county and city departments targeting information and resources to older adults and adults with disabilities and caregivers.	Medium- term	Improve access to essential services and resources for greater independence, and overall better quality of life.	Individuals receive services in a more timely and comprehensive way.
Policy	<b>4.</b> Advocate for a structured and comprehensive policy for the dissemination of resources and services among all service providers and caregivers within the county, ensuring equitable access and improved coordination of care.	Long- term	Facilitate the efficient sharing of resources and services among all service providers and caregivers.	County, city, and community providers are knowledgeable about services and regularly refer clients to appropriate services.



### FOCUS AREA: Healthcare and Physical Health

Health poses the greatest risk and the biggest opportunities, as access to healthcare is essential for aging well. This includes primary and specialty care, urgent care, medications, labs, screenings, vision and dental care, and home healthcare. When good health can be sustained, individuals benefit by living a better quality of life, friends and family benefit from reduced caregiving burdens, and the community benefits from older adults' contributions.

The listening sessions yielded 103 comments from participants across 18 distinct sessions regarding healthcare and physical health. The findings revealed concerns within three subcategories: long-term caregiving support, healthcare affordability and provision, and healthy eating and active living.

"Until you need [healthcare] you really don't think about it, not part of your daily awareness. When I need it, I'm confused, and don't know where to go."

- Listening Session Participant

The healthcare and physical health focus area aims to facilitate diverse avenues for older adults and adults with disabilities and caregivers to access support to improve health outcomes.

This focus area aligns with the California Master Plan for Aging's bold goals of Reimagining Health and Caregiving that Works.

*"I am having surgery soon, and I don't know how to find a caretaker. I don't have anyone to take care of me."* 

- Listening Session Participant



#### Focus Area: Healthcare and Physical Health

# **Goal:** All older adults and adults with disabilities and caregivers in Solano County have access to affordable, convenient, and gender-affirming healthcare.

Priority	Strategy	Timeframe	Outcome	Goal
Equity & Inclusion	1. Collaborate with established service provider networks to increase access to fall prevention and physical activity workshops, ensuring that offerings are available in multiple languages and accessible formats for all individuals, including those of diverse gender identities.	Short- term	Increase the resources available to diverse communities with specific language, cultural, and gender- affirming needs.	Increase outreach to recruit caregivers in the BIPOC and LGBTQIA2S+ communities.
Information	2. Provide navigators to assist with basic system navigation needs, such as public benefits, retirement financial planning, long-term care options, and service referrals.	Short- term	Increase access to essential services such as public benefits and long-term care options.	Navigators are integrated into social and healthcare services and are accessible to all older adults and adults with disabilities and caregivers.
Infrastructure /Systems	<b>3.</b> Expand and formalize partnerships between healthcare organizations and community-based organizations to improve delivery and coordination of services (e.g., leveraging CalAIM opportunities along with other opportunities) and increase number of caregivers.	Medium- term	Strengthen community partnerships to focus on addressing social determinants of health and reducing disparities in healthcare access and outcomes and increasing the number of caregivers.	Whole person care models are normalized and fully integrated.
Policy	<b>4.</b> Advocate for healthcare providers to provide more specialized services including geriatricians and physicians specializing in LGBTQIA2S+ health issues.	Long- term	Increase access to medical professionals who understand and address needs of the older adults and adults with disabilities and gender-diverse populations.	Geriatricians and physicians specializing in LGBTQIA2S+ issues are seeing clients in Solano County.



### FOCUS AREA: Mental Health

Older adults and adults with disabilities and caregivers undergo life changes that can affect their mental health, such as dealing with an illness or the loss of loved ones. Adjusting to these changes can sometimes lead to feelings of grief, social isolation, or loneliness. If these feelings continue, they can result in mental illnesses like depression and anxiety.

The listening sessions yielded 76 comments from participants across 18 distinct sessions regarding mental health. The findings revealed concerns within two subcategories: isolation and belonging and access to mental health services and supports.

"Mental health is closely linked to physical health. Many seniors need to travel to San Francisco, Stanford, or the East Bay for gender-affirming care; there are limited options in Solano."

- Listening Session Participant

The mental health focus area aims to ensure the well-being of older adults and adults with disabilities and their caregivers by connecting people to respite services and other resources that support mental health.

This focus area aligns with the California Master Plan for Aging's bold goal of Reimagining Health, Inclusion, and Equity, Not Isolation.

"Mental health issues are often fed by stigma and shame." - Listening Session Participant



#### Focus Area: Mental Health

# **Goal:** All older adults and adults with disabilities and caregivers in Solano County feel a sense of belonging in the community and are connected to services and supports for their mental health needs.

Priority	Strategy	Timeframe	Outcome	Goal
Equity & Inclusion	1. Reduce social isolation by connecting low-income, homebound older adults and adults with disabilities in marginalized communities with family and friends using a multi-faceted approach.	Short- term	Marginalized homebound older adults and adults with disabilities have access to and use services and/ or electronic devices to connect with family and friends.	Fewer older adults and adults with disabilities in marginalized communities experience social isolation and depression.
Information	<b>2.</b> Advocate for the increased dissemination of mental health support services tailored for older adults and adults with disabilities, including support groups and other strategies.	Short- term	Increase utilization of mental health support and reduced stigma through open discussions about mental health.	Expansion of behavioral health services by integrating formal programs with peer support groups.
Infrastructure /Systems	<b>3.</b> Collaborate with a diverse network of service providers and community members to develop additional avenues for older adults and adults with disabilities to access mental health services and supports.	Medium- term	Increase participation rates due to more accessible mental health services tailored for older adults and adults with disabilities.	Coordinated, person- centered care between social service providers and healthcare is routine.
Policy	4. Advocate for formalizing collaborations between healthcare organizations and community-based organizations to improve the delivery and coordination of services, especially for Medi-Cal and Medicare recipients, leveraging CalAIM opportunities and other initiatives.	Long- term	Improve partnership between community organizations, and healthcare providers to better reach underserved populations, ensuring that Medi-Cal and Medicare recipients receive timely and appropriate care.	Increase integrated care models, where services are coordinated across different providers, reducing fragmentation and improving patient outcomes.



### FOCUS AREA: Housing

Older adults and adults with disabilities and caregivers need a secure, safe, and comfortable home environment. This includes preventing homelessness, increasing affordability, providing home modifications, finding new housing, making necessary modifications to accommodate aging, and assistance with housing-related costs.

The listening sessions yielded 173 comments from participants across 18 distinct sessions regarding housing. The findings revealed concerns within six subcategories: home modifications and maintenance support to accommodate aging, rental or mortgage assistance, shared housing options, financial support for indirect housing costs (utilities, taxes, fees), affordable housing access, and general economic security and cost of living. Challenges in these areas affect the quality of life and health outcomes for older adults and adults with disabilities.

"Is rent control possible? Landlords raise the rent for seniors, and we have a fixed income. Housing costs are rising fast. How are we supposed to survive?"

- Listening Session Participant

The housing focus area aims to advocate for preventing homelessness, affordability, and home modifications for older adults and adults with disabilities so that they can remain in their homes.

This focus area aligns with the California Master Plan for Aging's bold goals of Housing for all Ages and Stages, Affording Aging and Health Reimagined.



"It is a miracle if you are in the right place at the right time to get a housing voucher. It is confusing. I might be living on someone's couch for 8 years before I get a housing voucher."

- Listening Session Participant

#### Focus Area: Housing

**Goal:** All older adults and adults with disabilities and caregivers in Solano County have access to affordable, accessible, and suitable housing that meets their aging and disability needs over time.

Priority	Strategy	Timeframe	Outcome	Goal
Equity & Inclusion	1. Target marginalized populations to inform about available resources to help older adults and adults with disabilties remain in their homes as aging needs change.	Short- term	Improve access to equitable and inclusive home modification services, rental assistance and utility assistance, enabling older adults and adults with disabilties to thrive in their homes.	An increasing number of older adults and adults with disabilities from marginalized populations are accessing services and are able to remain in their homes.
Information	2. Expand the network of service providers and community members to disseminate information about resources and services for older adults and adults with disabilties to access affordable and sustainable housing.	Short- term	Enhance collaboration among service providers and community members to share and develop affordable and sustainable housing options.	An increasing number of older adults and adults with disabilities access services that enable them to remain in their homes as they age.
Infrastructure /Systems	<b>3.</b> Advocate for more affordable housing options for low-income older adults and adults with disabilties including shared housing, accessory dwelling units (ADU), and adult family homes.	Medium- term	Increase research, collaboration, and planning for solutions aimed at housing affordability and sustainability.	Implement solutions for housing affordability and sustainability.
Policy	<b>4.</b> Bring together city, county, nonprofits, and business advocates to create a county- wide strategy to include older adults and adults with disabilties and caregivers in housing plans, including providing support services to keep people housed.	Long- term	Create cross-sector plan for helping older adults remain in their homes and ways for community members to advocate for housing rights.	Written strategy for supporting older adults and adults with disabilities and caregivers with additional housing stock, services, and advocacy assistance.



### FOCUS AREA: Safety

Safety is one of the most essential components of community livability. Older adults and adults with disabilities in Solano encounter safety challenges while living independently. These challenges include the risk of falling, lack of emergency preparedness, and susceptibility to fraud, all of which create obstacles to thriving and aging well.



#### The listening sessions yielded 64

comments from participants across 18 distinct sessions regarding safety. The findings revealed key concerns in the areas of fraud and financial abuse; poor walkability of neighborhoods, towns, and cities; injury, falls, lack of safety at parks; crime, and violence; miscellaneous hazards including fire, dogs, trash, pests, damaged sidewalks, and speeding vehicles causing barriers to thrive and age well.

"The crossing time at intersections is not appropriate; moves too fast for seniors. In the main street in Dixon, the timing is too fast to turn red. We are forced to walk because we can't afford to pay for transportation, and then crosswalk timing is too fast for us to cross the street."

- Listening Session Participant

The safety focus area aims to ensure that all Solano older adults and adults with disabilities have adequate resources to support healthy, independent living and are prepared for emergencies.

This focus area aligns with the California Master Plan for Aging's bold goal of Healthcare Reimagined, Inclusion & Equity, Not Isolation, Caregiving that Works and Affording Aging.

"The city has done a good job paving First Street, but they didn't pave crosswalks. I'm now with a walker and it's difficult. Someone in a wheelchair almost tipped over." - Listening Session Participant

#### Focus Area: Safety

# **Goal:** All older adults and adults with disabilities and caregivers in Solano County are living safely and well and are free from abuse and injury.

Priority	Strategy	Timeframe	Outcome	Goal
Equity & Inclusion	1. Increase emergency preparedness planning and fraud prevention services to assist older adults and adults with disabilities from marginalized communities through outreach and program coordination.	Short- term	Increase understanding of emergency preparedness and fraud schemes among older adults and adults with disabilities, leading to higher levels of alertness and preparedness.	More people feel prepared for emergency and natural disasters, due to strengthened partnerships among organizations committed to supporting marginalized communities and enhancing safety.
Information	2. Create a plan to disseminate community safety information through networks and engagement for older adults and adults with disabilities and caregivers.	Short- term	Enhance trust and communication between community members and local agencies, resulting in individuals seeking help and reporting concerns more easily.	Formalized, integrated, ongoing channels of communication established among community organizations, local government, and residents to ensure dissemination of safety information.
Infrastructure /Systems	<b>3.</b> Establish systems to enhance community safety for older adults and adults with disabilities in Solano County through networking and community engagement.	Medium- term	Increase understanding of safety concerns in local neighborhoods and available resources among older and differenlty abled adults, caregivers, service providers, and local organizations.	Improved collaborative networks among stakeholders, including law enforcement, healthcare providers, and community organizations, leading to improved communication and support.
Policy	<b>4.</b> Advocate for improved sidewalks and safety measures with city officials and policymakers, urging them to prioritize these enhancements in urban areas.	Long- term	Improvement of existing sidewalks and safety measures designed to mitigate the risk of accidents for older adults and adults with disabilities.	Ongoing discussion about strategies that prioritize safety and enhance the overall quality of life for older adults and adults with disabilities as part of city planning.



### FOCUS AREA: Transportation

Transportation is important for older adults and adults with disabilities to stay socially connected and access groceries, healthcare, and other services. Transportation can include driving, getting rides from friends or community volunteers, or accessing public transit such as buses, shuttles, or taxi services. Transportation should be affordable, accessible, and convenient.

The listening sessions yielded 88 comments from participants across 18 distinct sessions regarding transportation. The findings revealed several needs regarding transportation for older adults and adults with disabilities: limited transportation options, navigation barriers to utilization, transportation to medical appointments, affordability, limited drivers and bus schedules, limited reliable transportation options, limited accessibility of transportation for wheelchair-bound adults and those with mobility needs, and difficulty using transportation apps. These issues make it harder for older adults and adults with disabilities to live independently and access critical care, such as medical appointments and other daily functions.

*"It is so confusing to know the transportation resources. There should be one place to find out the options."* 

- Listening Session Participant



The transportation focus area aims to ensure that all older adults and adults with disabilities in Solano County are aware of and have access to transportation resources.

This focus area aligns with the California Master Plan for Aging's bold goals of Affordable Aging, Inclusion, and Equity, Not Isolation.

*"Wheelchair transportation is essential for seniors to participate in activities and socialize with others."* 

- Listening Session Participant

#### Focus Area: Transportation

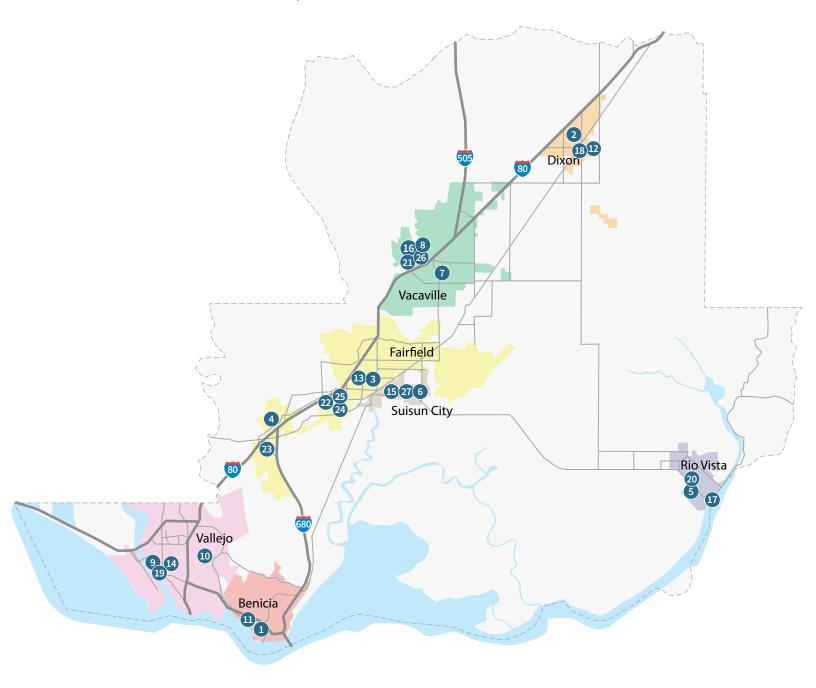
# **Goal:** All older adults and adults with disabilities and caregivers in Solano County have equitable access to diverse transportation resources and are well informed about these options.

Priority	Strategy	Timeframe	Outcome	Goal
Equity & Inclusion	<b>1.</b> Implement a countywide strategy to spread information about available, accessible, and affordable transportation programs in various languages.	Short- term	Higher usage rates among older adults and adults with disabilities and non-English speakers.	Enhance cultural competence among transportation providers and staff.
Information	<b>2.</b> Promote improved navigation services and workshops that educate about available transportation options and how to use them.	Short- term	Increase the utilization of affordable and accessible modes of transportation.	An increasing number of older adults and adults with disabilities are using public transportation.
Infrastructure /Systems	<b>3.</b> Advocate for improved transportation options including expanding vouchers and volunteer driver programs, increasing the availability of accessible vehicles, ensuring safe bus stops, and enhancing service hours and coverage areas.	Medium- term	Expand affordable transportation options for older adults and adults with disabilities.	Increased number of volunteer driver programs, on demand services, and accessible and affordable modes of transportation.
Policy	<b>4.</b> Educate state policy officials about transportation needs for older adults and adults with disabilities and the need for additional funding for local ondemand services.	Long- term	Reduce transportation barriers for older adults and adults with disabilities.	Increased options for low and no-cost transportation solutions for older adults and adults with disabilities and caregivers.



### Awareness of and Accessing Services and Supports

Solano County offers various services and programs designed to increase awareness of and access to community services and supports that enhance the well-being of older adults and adults with disabilities. The goal is to ensure older adults and adults with disabilities have access to critical resources and support networks to maintain their health and independence.



#### Libraries

- Benicia Public Library (707) 746-4343
   150 East L St., Benicia https://www.benicialibrary.org/
- 2 Dixon Library (866) 572-7587 230 North First St., Dixon https://solanolibrary.com/hours-and-loc ations/dixon-library/
- Fairfield Civil Center Library (866) 572-7587
   1150 Kentucky St., Fairfield https://solanolibrary.com/hours-and-loc ations/fairfield-civic-center-library/
- 4 Fairfield Cordelia Library (866) 572-7587 5050 Business Center Dr., Fairfield https://solanolibrary.com/hours-and-locations/fairfield-cordelia-library/
- 5 Rio Vista Library (866) 572-7587
   44 South Second St., Rio Vista https://solanolibrary.com/hours-and-loc ations/rio-vista-library/
- 6 Suisun City Library (866) 572-7587 601 Pintail Dr., Suisun City https://solanolibrary.com/hours-and-loc ations/suisun-city-library/
- Vacaville Cultural Center Library (866) 572-7587
   1020 Ulatis Dr., Vacaville https://solanolibrary.com/hours-and-loc ations/vacaville-cultural-center-library/
- 8 Vacaville Town Square Library (866) 572-7587
   1 Town Square Pl., Vacaville https://solanolibrary.com/hours-and-loc ations/vacaville-town-square-library/
- 9 Vallejo John F. Kennedy Library (707) 448-2283
   505 Santa Clara St., Vallejo https://solanolibrary.com/hours-and-loc ations/vallejo-john-f-kennedy-library/
- Vallejo Springstowne Library (866) 572-7587
   1003 Oakwood Ave., Vallejo https://solanolibrary.com/hours-and-loc ations/vallejo-springstowne-library/

### Senior & Community Centers

- Benicia Senior Center (707) 745-1202
   187 East L St., Benicia https://www.ci.benicia.ca.us/seniorcenter
- 12 Dixon Senior Center (707) 678-7022 201 South Fifth St., Dixon https://www.cityofdixonca.gov/maps/l ocation/Senior/Multi-UseCenter
- Fairfield Adult Recreational Center (707) 428-7421
   1200 Harry Price Dr., Fairfield https://www.fairfield.ca.gov/governme nt/city-departments/parks-and-recreat ion/adult-programs
- 14 Florence Douglas Senior Center (707) 643-1044
   333 Amador St., Vallejo https://www.florencedouglas.org
- Joseph Nelson Community Center (707) 421-7300
   611 Village Dr., Suisun City https://www.suisun.com/Departments/ Recreation-Parks-Marina/Nelson-Center
- McBride Senior Center
   (707) 469-6660
   91 Town Square Pl., Vacaville
   https://www.cityofvacaville.gov/government/parks-and-recreation/recreation-programs/active-aging
- 17 Rio Vista Senior Center (707) 374-3349
  25 Main St., Rio Vista https://riovistaseniorcenter.com/

#### **Family Resource Centers**

- 18 Dixon Family Service (707) 678-0442155 North Second St., Dixon https://dixonfs.org
- Fighting Back Partnership Family Resource Center (707) 648-5230
   505 Santa Clara St., 3rd Floor, Fairfield https://www.fight-back.org/
- 20 Rio Vista CARE Family Resource Center (707) 374-5243
   628 Montezuma St., Rio Vista https://riovistacare.org/
- 21 Vacaville Family Resource Center (707) 469-6608 650 Merchant St., Vacaville https://www.cityofvacaville.gov/government/family-resource-center

### **Aging & Disability Resources**

- Aging & Disability Resource Connection (707) 200-7116
   490 Chadbourne Rd., Ste. B, Fairfield https://www.aaans.org/adrc
- 23 Gone for Good—United Cerebral Palsy of the North Bay (707) 430-4380 5100 Fulton Dr., Fairfield https://www.ucpnb.org/employment-programs/gone-for-good
- 24 Independent Living Resources— Solano County (707) 435-8174
   450 Chadbourne Rd., Ste. D, Fairfield https://www.ilrscc.org/contact-us/
- 25 Napa/Solano Area Agency on Aging (707) 784-8960
   275 Beck Ave., Fairfield https://www.aaans.org/
- 26 PACE Solano (707) 469-8714 419 Mason St., Ste. 118, Vacaville https://www.pacesolano.org/
- 27 Solano County's Department of Health & Social Services (800) 400-6001
  275 Beck Ave., Fairfield https://www.solanocounty.com/depts/hs s/default.asp

### **Outside Solano County**

 ★ United Cerebral Palsy of the North Bay (707) 766-9990 1425 N. McDowell Blvd, #200, Petaluma https://www.ucpnb.org/

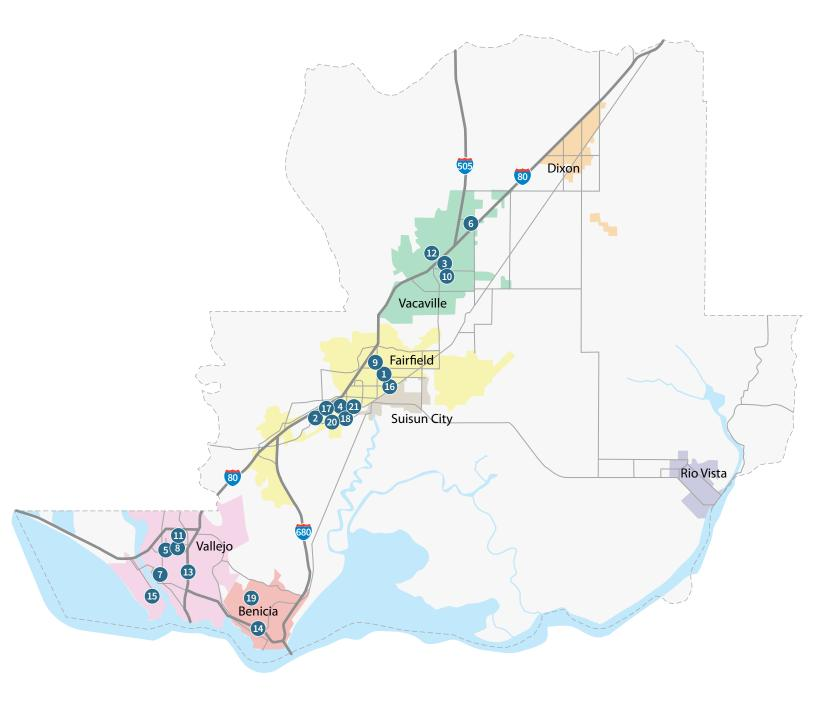
#### **Online Services**

- A Solano CARES https://solanocares.org/ Search engine connecting residents to computer or internet access programs, among other essential services.
- B Solano Connected https://connected.solanocounty.com/ Provide access to computers, internet connectivity, and the necessary technology skills.



### Healthcare and Physical Health

Solano County provides various resources and support services designed for older adults and adults with disabilities, ensuring they receive care that aligns with their specific health needs and preferences. Several initiatives and collaborations within Solano County foster wellness and preventive care for these groups.



### Healthcare

- CommuniCare+OLE East Fairfield (707) 419-8990
   1101 B. Gale Wilson Blvd., Fairfield https://communicareole.org/location/eas t-fairfield/
- 2 CommuniCare+OLE West Fairfield (707) 419-8989 470 Chadbourne Rd., Fairfield https://communicareole.org/location/west-fairfield/
- Community Medical Centers
   (209) 373-2800
   600 Nut Tree Rd., Vacaville
   https://business.vacavillechamber.com/list/
   member/community-medical-centers-6994
- 4 Fairfield Adult Primary Care Center (707) 784-2010 2201 Courage Dr., Fairfield https://www.solanocounty.com/depts/ph/b ureaus/fhs/locations\_and\_hours/fairfield\_a dult\_primary\_care.asp
- Kaiser Permanente—Vallejo Medical Center (707) 651-1000
   975 Sereno Dr., Vallejo https://healthy.kaiserpermanente.org/nor thern-california/facilities/vallejo-medicalcenter-100316
- 6 Kaiser Permanente—Vacaville Medical Center (707) 624-4000 One Quality Dr., Vacaville https://healthy.kaiserpermanente.org/nor thern-california/facilities/vacaville-medic al-center-100315
- T La Clínica Vallejo
   (707) 558-2000
   415 Georgia St., Vallejo
   https://laclinica.org/location/la-clinica-va
   llejo/
- 8 La Clínica North Vallejo
   (707) 641-1900
   220 Hospital Dr., Vallejo
   https://laclinica.org/location/la-clinica-no
   rth-vallejo/
- 9 NorthBay Medical Center
   (707) 646-5500
   1200 B Gale Wilson Blvd., Fairfield
   https://www.northbay.org/patients-visitor
   s/location-directions-directory.html

- NorthBay VacaValley Hospital (707) 624-7000
   1000 Nut Tree Rd., Vacaville https://www.northbay.org/about/north bay-vacavalley-hospital.html
- Sutter Solano Medical Center
   (707) 554-4444
   300 Hospital Dr., Vallejo
   https://www.sutterhealth.org/find-locatio
   n/facility/sutter-solano-medical-center-10
   43247106
- 12 Vacaville Family Health Services Center (707) 469-4640 1119 East Monte Vista Ave., Vacaville https://www.solanocounty.com/depts/ph /bureaus/fhs/locations\_and\_hours/vacavi lle\_health\_center.asp
- 13 Vallejo Family Health Services Center (707) 553-5509
   365 Tuolumne St., Vallejo https://www.solanocounty.com/depts/p h/fhs/locations\_and\_hours/vallejo\_prim ary\_care\_clinic.asp

### **Physical Health**

- 14 Carquinez Village

  (707) 297-2472
  77 Solano Square #279, Benicia
  https://www.carquinezvillage.org
- 15 Diabetes DREAM Team

   (707) 638-5970
   1310 Club Drive Mare Island, Vallejo
   https://tu.edu/community-outreach/dia
   betes-dream-team/mobec/
- Fall Prevention Program— Meals on Wheels

   (707) 425-0638 x7
   1000 Union Ave., Fairfield
   https://www.mealsonwheelssolano.org/ fallprevention/
- 17 Independent Living Resources— Solano County (707) 435-8174
  490 Chadbourne Rd., Fairfield https://www.ilrscc.org
- 18 In-Home Supportive Services (IHSS) (800) 400-6001
   275 Beck Ave., Fairfield https://www.solanocounty.com/depts/h ss/odas/ihss\_overview.asp

- Innovative Health Solutions (707) 766-0192
   P.O. Box 183, Benicia https://www.innovativehealths.co m/innovative-health-programs
- 20 Napa/Solano Area Agency on Aging (707) 784-8960
   275 Beck Ave., Fairfield https://www.aaans.org
- 21 Older and Disabled Adult Programs (ODAS) (707) 784-8259 275 Beck Ave., Fairfield https://www.solanocounty.com/dep ts/ph/bureaus/odas/mission.asp

### **Outside Solano**

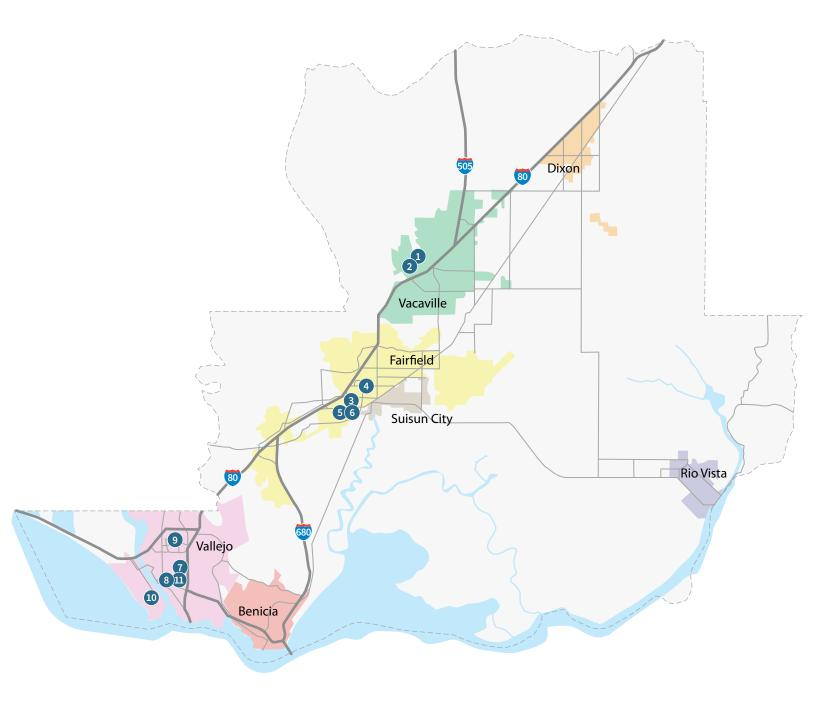
- ★ Sutter Davis Hospital

   (530) 756-6440
   2000 Sutter Pl., Davis
   https://www.sutterhealth.org/find-l
   ocation/facility/sutter-davis-hospit
   al-1043246737
- ★ UC Davis Medical Center
   (916) 734-2011
   4301 X St., Sacramento
   https://health.ucdavis.edu/medical
   -center/
- Health Insurance Counseling & Advocacy Program (HICAP) (707) 526-4108
   1129 Industrial Ave., Ste. 201 Petaluma https://cahealthadvocates.org/hica p/solano/



## **Mental Health**

Solano County offers various services and programs designed to increase awareness of and access to community services and supports that enhance the well-being of older adults and individuals with disabilities. The goal is to ensure older adults and adults with disabilities have access to critical resources and support networks to maintain their health and independence.



- 1 Agape Counseling Center and Network (707) 927-4282 1745 Enterprise Dr., Ste. 1 A, Fairfield https://mentalhealth.networkofcare.org/s olano/services/agency?pid=AgapeCounsel ingCenterandNetwork\_1\_49\_1
- CAMINAR—Vallejo
   (707) 648-8121
   902 Tuolumne St., Vallejo
   https://www.caminar.org/what-we-do?loc ation=Solano+County
- 3 CAMINAR—Fairfield (707) 652-7316 1234 Empire St., Ste. 2130, Fairfield https://www.caminar.org/what-we-do?loc ation=Solano+County
- Catholic Social Services—Yolo and Solano (707) 644-8909
   125 Corporate Pl., Ste. A, Vallejo https://www.ccyoso.org
- 5 Choice in Aging—Prevention and Early Access (707) 708-0571 1261 Travis Blvd., Ste. 210, Fairfield https://www.choiceinaging.org/about
- 6 Community Health Initiative— Adult Integrated Care Clinic (707) 469-4610 1119 E. Monte Vista Ave., Vacaville https://calchi.org/resource/adult-integrat ed-care-clinic/
- 7 Crestwood Behavioral Health (707) 234-2222
   2201 Tuolumne St., Vallejo https://crestwoodbehavioralhealth.com/l ocation/solano/
- 8 Faith in Action

   (707) 469-6675
   McBride Senior Center,
   91 Town Square Pl., Vacaville
   https://www.faithinactionsolano.org/seni
   or-peer-counseling-program/

- 9 Molly Cares Solano
   (707) 224-8971
   433 Soscol Ave., Napa
   https://www.mollysangels.com/programs/molly-cares-solano
- Solano County Mental Health Services (707) 784-2080
   275 Beck Avenue, Fairfield https://www.solanocounty.com/depts/ mhs/service\_locations/default.asp
- Solano County Behavioral Health (707) 553-5331
   2101 Courage Dr., Fairfield https://www.solanocounty.com/depts/ bh/default.asp
- 12 Solano Pride Center (707) /207-3430 1234 Empire St Ste 1560 Fairfield https://solanopride.org/senior-progra ms/

### **Online Services**

A Friendship Line California— Institute of Aging (888) 670-1360 https://www.ioaging.org/friendship-lin e-california/

A free crisis intervention hotline and a warmline for non-emergency emotional support calls.

B Front Porch- Well Connected (877) 797-7299

https://frontporch.net/well-connected An online community that offers opportunities for older adults to connect with each other by phone or online.

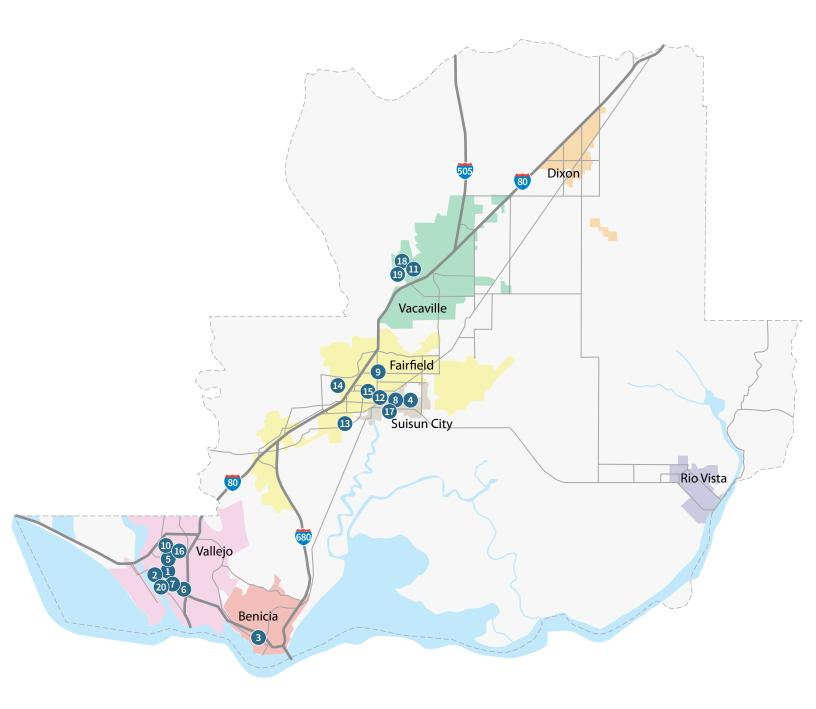
- C Front Porch—Well Connected En Español (877) 400-5867 https://frontporch.net/well-conne cted-espanol/ Well Connected Español conecta a adultos mayores de todo el país a una comunidad virtual como ninguna otra.
- D Solano Connex (877) 266-6390 https://solanoconnex.org/#/ Assistance with connecting with mental and emotional health services.
- E Solano Mobile Crisis Team Community Line (707) 806-0866 https://www.solanocounty.com/d epts/bh/crisisandinvoluntary/cs/c ommunitymobilecrisis/default.asp
- F NAMI Solano (707) 422-7792 https://namisolanocounty.org Support, advocacy, and self-help for families and individuals impacted by mental illness.
- G 988 Suicide & Crisis Lifeline 988

https://988lifeline.org Lifeline counselor for help during difficult moments anytime, day or night



## Housing

While Solano County faces challenges in delivering sufficient and accessible housing, it does offer some services and resources for older adults and adults with disabilities.



- 1 Amador Senior Complex 306-336 Amador St., Vallejo https://www.after55.com/ca/vallejo/amad or-senior-complex/ct7cdjf
- 2 Ascension Arms Apartments (707) 644-2666 301 Butte St., Vallejo https://www.lowincomehousing.us/det/9 4590-5009-ascension\_arms#google\_vigne tte
- Benicia Housing Authority
   (707) 745-2071
   28 Riverhill Dr., Benicia
   https://beniciahousingauthority.org
- 4 Casa de Suisun (707) 426-0481 322 Merganser Dr., Suisun City https://www.tccproperties.net/property/c asa-de-suisun-senior-apartments
- 5 Fairfield Housing Authority

   (707) 428-7392
   1525 Webster Street, Ste. A, Fairfield
   https://www.fairfield.ca.gov/government/
   city-departments/housing-services/housi
   ng-authority
- Legacy at Sonoma
   (707) 644-7737
   1825 Sonoma Blvd., Vallejo
   https://www.lowincomehousing.us/det/9
   4590-6050-casa\_de\_vallejo
- 7 Marina Towers Annex Senior Apartments (707) 552-4422
   575 Sacramento St., Vallejo https://bridgehousing.com/properties/ma rina-towers-annex/
- North Bay Housing Coalition (707) 200-6553
   333 Sunset Avenue, Suite 120, Suisun City https://northbayhousing.org

- 9 Parkway Plaza Senior Apartments (707) 375-3245
   188 E Alaska Ave., Fairfield https://californiahumandevelopment. org/affordable-housing/low-income-h ousing/
- Redwood Shores Senior Apartments (707) 645-1800
   400 Redwood St., Vallejo https://www.redwoodshoresapartmen ts.com
- Section 8 Housing

   (707) 449-5675
   40 Eldridge Avenue Ste. 2, Vacaville
   https://www.cityofvacaville.gov/gover
   nment/housing-and-community-servic
   es/housing-authorities-section-8
- Senior Manor Apartments 707-422-2944
   1101 Union Ave., Fairfield https://jsco.net/property/senior-manor/
- Shelter Solano
  (925) 335.0698
  310 Beck Ave., Fairfield
  https://shelterinc.org/what-we-do/she
  lter-solano/
- Solano Affordable Housing Foundation (707) 422-5919
   1411 Oliver Rd., Ste. 220, Fairfield https://www.solanohousing.org
- Solano Dream Center
   707-435-3995
   2166 Sacramento St., Vallejo
   https://www.solanodreamcenter.org
- Solano Vista Senior Apartments
  (707) 642-7231
  40 Valle Vista Ave., Vallejo
  https://www.solanovistasenior.com/contact
- Suisun City Housing Authority (707) 421-7330
   707 Civic Center Blvd., Suisun City https://www.suisun.com/Departments /City-Manager/Suisun-City-Housing-Au thority

- 18 The Solano County Housing Authority (707) 449-5675
  40 Eldridge Ave., Ste. 2, Vacaville https://www.cityofvacaville.gov/gove rnment/housing-and-community-ser vices/housing-authorities-section-8/s olano-county-housing-authority
- 19 Vacaville Housing Authority (707) 449-567540 Eldridge Avenue, Ste. 2, Vacaville

https://www.cityofvacaville.gov/gove rnment/housing-and-community-ser vices/housing-authorities-section-8/v acaville-housing-authority

20 Vallejo Housing Authority (707) 648-4507 555 Santa Clara St., Vallejo https://www.cityofvallejo.net/our\_cit y/city\_government/vallejo\_housing\_ authority

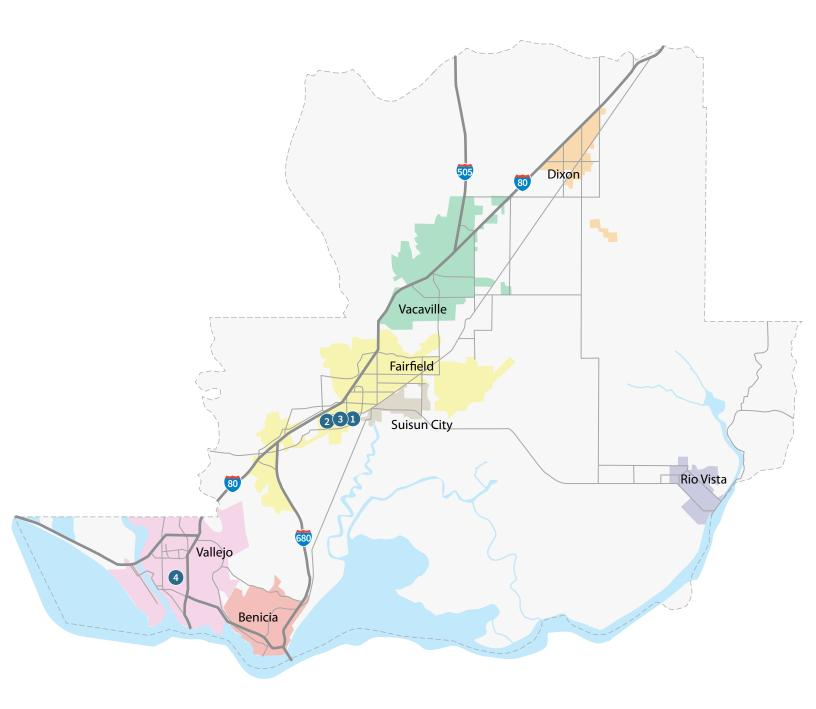
### **Online Services**

- A Resource Connect Solano (707) 652-7311 https://www.resourceconnectsolano. org/ Assist individuals in navigating the housing crisis
- B Senior Housing Net (800) 304-7152 https://www.seniorhousingnet.com Provide senior housing options.



### Safety

Safety plays a pivotal role in enhancing the overall livability of a community. In Solano County, resources are available to address safety concerns, particularly for older adults and adults with disabilities. These resources not only focus on ensuring physical safety but also aim to create an environment where all residents feel secure and supported.



- 1 Adult Protective Services Solano (707) 784-8259 / (800) 850-0012 275 Beck Ave., Fairfield https://www.solanocounty.com/depts/ph /bureaus/odas/adult\_protective\_services. asp
- Aging and Disability Resource Connection (ADRC)
   (707) 200-7116
   490 Chadbourne Rd., Ste.e B, Fairfield https://www.aaans.org/adrc
- In-Home Supportive Services (IHSS) (707) 784-8259.
   275 Beck Ave., Fairfield https://www.solanocounty.com/depts/hss /odas/ihss\_overview.asp
- Empowered Aging—Ombudsman Services (707) 644-4194
   400 Contra Costa St., Vallejo https://empoweredaging.org/long-term-c are-ombudsman/

### **Online Services**

- A Alert Solano https://www.solanocounty.com/depts/ oes/alertsolano/information.asp Provide critical information in a variety of situations, including severe weather, unexpected road closures, missing persons, evacuations and natural disasters.
- B Emergencies & Disaster Preparedness https://www.solanocounty.com/depts/ bh/emergency.asp Resources for emergency and disaster preparedness.
- C FindHelp.org

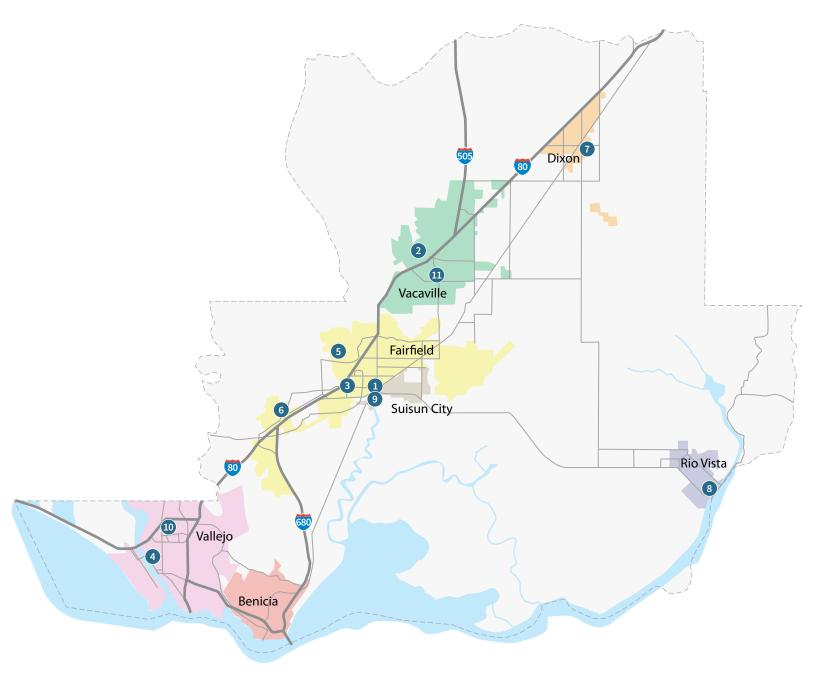
https://findhelp.org/ Search engine to connect with financial assistance, food pantries, medical care, and other free or reduced-cost supports.

- D Solano Senior Fraud Prevention Center https://aging.networkofcare.org/s olano/Content/Index/14973 A one-stop shop for information to prevent financial elder abuse and stop scams.
- E 211 Bay Area https://211bayarea.org/disaster-i nformation/disaster-informationsolano-county/ Disaster information



### **Transportation**

Solano County offers resources and support services specifically designed for older adults and adults with disabilities. Solano County Transit (Soltrans) has implemented an initiative that provides paratransit services to address this need. These paratransit services allow for doorto-door transportation for individuals who are unable to use fixed-route public transit due to disabilities or mobility limitations. Other services are customized for older adults experiencing mobility challenges, ensuring access to essential locations such as medical appointments, grocery stores, and community centers.



- 1 Amtrak (800) 872-7245 177 Main St., Suisun City https://www.amtrak.com/home.html
- 2 Faith in Action-Ride with Pride

   (707) 469-6667
   91 Town Square Pl., Vacaville
   https://www.faithinactionsolano.org/ride with-pride-program/
- 3 FAST Transit (707) 434-3800 2000 Cadenasso Dr., Fairfield https://fasttransit.org
- 4 Ferry (877) 643-3779 289 Mare Island Way, Vallejo https://sanfranciscobayferry.com/routes-s chedules/vallejo/
- 5 Kaiser Permanente— Transportation Services (833) 226-6760 1 Quality Dr., Vacaville https://homecare-scal.kaiserpermanente. org/transportation-services/
- 6 Partnership HealthPlan— Transportation Services (866) 828-2303 4665 Business Center Dr., Fairfield https://www.partnershiphp.org/Members /Medi-Cal/Pages/Transportation-Services. aspx

- Readi-Ride Golden Pass (707) 678-5020
   285 E. Chestnut St., Dixon https://www.cityofdixonca.gov/depart ments/Transit/ReadiRide
- 8 Rio Delta Breeze
   (707) 330-6063
   789 St. Francis Way, Rio Vista
   https://www.riovistacity.com/deltabre
   eze
- 9 Suisun Microtransit (707) 673-2129.
  423 Main St., Suisun City https://sta.ca.gov/programs/suisun-mi crotransit/
- 10 Sol Trans (707) 648-4666 1850 Broadway, Vallejo https://www.soltrans.org
- 11 Vacaville City Coach (707) 449-6000 1001 Allison Dr., Vacaville https://citycoach.com

### **Online Services**

- A GoGo Grandparent (855) 464-6872 ext 39460 https://www.gogograndparent. com Ride service for older adults and adults with disabilities.
- B Road to Recovery— American Cancer Society (800) 227-2345 https://www.cancer.org/suppor t-programs-and-services/road-t o-recovery.html Free rides to cancer-related medical appointments.
- C Solano Mobility (800) 227-2345 Programs and services for Solano County Older Adults and People with Disabilities to help keep you active and involved in your communities without having to drive.

## **Listening Sessions**

Recruiting Group	Date	Population	# of Participants
Solano County Events Center 601 Texas Street, Fairfield, 94533	January 30, 2024	Service Providers, Community Members	120
Florence Douglas Center 333 Amador Street, Vallejo, 94590	April 1, 2024	Older adults & adults with disabilities	24
Dixon Senior Center 100 2nd Street, Dixon, 95620	April 9, 2024	Older adults & adults with disabilities	Info meeting only
Benicia Senior Center 187 East L Street, Benicia, 94510	April 19, 2024	Older adults & adults with disabilities	13
Filipino American Community of Fairfield, Suisun, and Vacaville, Inc. 532 Jackson Street, Fairfield, 94533	April 24, 2024	Filipino American older adults & adults with disabilities	15
Trilogy, Diablo Room 1200 Clubhouse Drive, Rio Vista, 94571	April 29, 2024	Older adults & adults with disabilities	23
Dixon Senior Center 100 2nd Street, Dixon, 95620	May 1, 2024	Older adults & adults with disabilities	9
Solano Pride Center 1234 Empire Street, Fairfield 94533	May 3, 2024	LGBTQIA2S+ Older adults & adults with disabilities	16
McBride Senior Center 91 Town Square Pl, Vacaville	May 10, 2024	Older adults & adults with disabilities	3
The Youth and Community Center 45 Main Street, Rio Vista 94571	May 13, 2024	Older adults & adults with disabilities	18
Joseph Nelson Center 611 Village Drive, Suisun 94585	May 14, 2024	Older adults & adults with disabilities	10
First Presbyterian Church 1350 Amador, Vallejo 94590 In-person and Zoom	May 20, 2024	Faith-Based/older adults & adults with disabilities	2
Fairfield Adult and Rec Center 1200 Civic Center Dr, Fairfield 94533	May 23. 2024	Black/African American older adults & adults with disabilities	14
La Clinica 415 Georgia Street, Vallejo 94590	May 24, 2024	Spanish-speaking older adults & adults with disabilities	21
Benicia Library Dona Benicia Room 150 East L Street, Benicia 94510	May 28, 2024	Carquinez Village staff and older adults & adults with disabilities	15
Zoom	June 5, 2024	Older adults & adults with disabilities and caregivers	16
Parkway Plaza 188 East Alaska Ave. Fairfield 94533	June 6, 2024	Older adults & adults with disabilities	15
Gone for Good—United Cerebral Palsy of the North Bay 5100 Fulton Drive Fairfield, 94534	June 20, 2024	Older adults & adults with disabilities	15
IHSS Advisory Committee	July 15, 2024	Older adults and adults with disabilities	12

### References

1. California Department of Aging. Master Plan for Aging. California Department of Aging. Available at: https://mpa. aging.ca.gov/. Accessed [October 20, 2024].

2. U.S. Census Bureau. 2020 United States population more racially and ethnically diverse than 2010. August 12, 2021. Available at: https://www.census.gov/library/stories/2021/08/2020-united-states-population-more-racially-ethnically-diverse-than-2010.html. Accessed [November 2, 2024].

3. California Department of Finance. P2: County population projections (2010-2060). Available at: https://dof. ca.gov/forecasting/demographics/projections/. Accessed [November 2, 2024]

4. California Department of Finance. Demographic projections. California Department of Finance. Available at: https://dof.ca.gov/forecasting/demographics/projections/. Accessed [November 1, 2024].

5. Niche. Most diverse cities. Niche. Available at: https:// www.niche.com/places-to-live/search/most-diverse-cities/. [Accessed November 1, 2024].

6. Solano County. Solano County Statistical Profile. Available at: https://www.solanocounty.com/civicax/filebank/ blobdload.aspx?BlobID=34956#:~:text=Research%20projects%20that%20over%20the,diverse%20County%20in%20 the%20nation. Accessed [November 1, 2024].

7. County Health Rankings. Solano County. Available at: https://www.countyhealthrankings.org/health-data/california/solano. Accessed [November 2, 2024].

8. U.S. Census Bureau. S1903: Median income in the past 12 months [American Community Survey 1-Year Estimates]. Available at: https://data.census.gov/table?q=S1903. [Accessed November 1, 2024].

9. U.S. Census Bureau. S1701: Poverty status in the past 12 months [American Community Survey 5-Year Estimates]. Available at: https://data.census.gov/table?q=s1701. Accessed [November 2, 2024].

10. Partnership HealthPlan of California. Solano County report 2023. Available at: https://www.partnershiphp.org/ Providers/HealthServices/Documents/Office%20of%20 the%20CMO/Meetings/2023/Regional%20Medical%20Directors%20Forum/County%20Reports/Solano%20County. pdf. Accessed [August 30, 2024].

11. Padilla-Frausto ID, Wallace SP. The Hidden Poor: Over Three-Quarters of a Million Older Californians Overlooked by Official Poverty Line. Policy Brief UCLA Cent Health Policy Res. 2015;(PB2015-3):1-8 Accessed [November 1, 2024]. 12. Elder Index. (2024). The Elder Index<sup>™</sup> [Public Dataset]. Boston, MA: Gerontology Institute, University of Massachusetts Boston. Retrieved from https://elderindex.org/ explore?state\_county%5B%5D=6006&views\_fields\_combined\_on\_off\_form=0&fields\_on\_off\_hidden\_submitted=1&housing\_status%5Bfield\_housing\_renter% 5D=field\_housing\_renter&health\_status=field\_health\_poor

13. U.S. Census Bureau. S1701: Poverty status in the past 12 months [American Community Survey 1-Year Estimates]. Available at: https://data.census.gov/table?q=s1701. Accessed [November 2, 2024].

14. Data USA. Solano County, CA profile. Available at: https://datausa.io/profile/geo/solano-county-ca?access-CareOptions=indicator\_1. Accessed August 28, 2024 Data USA. Solano County, CA profile. Available at: https:// datausa.io/profile/geo/solano-county-ca?accessCareOptions=indicator\_1. Accessed [August 28, 2024].

15. North Bay Health. 2022 Community Health Needs Assessment. 2022. Available at: https://northbay.org/upload/02B%20NB%20CHNA%202022%20FINAL.pdf. [Accessed August 30, 2024].

16. Solano County Behavioral Health. Diversity and Equity Plan Update. 2023. Available at: https://www.solanocounty.com/documents/DEPlanUpdate2023.pdf. Accessed [August 30, 2024].

17. U.S. Census Bureau. Table S1810: Characteristics of People by Disability Status. American Community Survey 1-Year Estimates; 2023 Available at: https://data.census. gov/table?q=disability. [Accessed November 1, 2024].

18. U.S. Census Bureau. S1701: Poverty status in the past 12 months [American Community Survey 1-Year Estimates]. Available at: https://data.census.gov/table?q=s1701. Accessed [November 2, 2024].

19. Housing First Solano. Homeless Information Collection - PIT Count. Community Report 2024. Available at: http:// www.housingfirstsolano.org/hic-pit-count.html. Accessed November 1, 2024.


20. U.S. Census Bureau. American Community Survey: Demographic and housing estimates. 2022. Accessed November 1, 2024.

21. California Homeless Data Integration System. Solano County, Age 55+, 2017 through 2023. Available at: https:// www.bcsh.ca.gov/calich/hdis.html. Accessed [November 2, 2024].



DIXON





VACAVILLE

FAIRFIELD



**RIO VISTA** 



SUISUN



VALLEJO



BENICIA

## **Charting Lifelong Livability**

# Together, We're Creating a Community for All Ages & Stages



